# LIGHTING CATALOG & SPOTLIGHT VEHICLE APPLICATION GUIDE NO. 168-01

**SUPERSEDES CATALOG 168-99** 



For more information, contact:
UNITY MFG. COMPANY
1260 N. Clybourn Ave.
Chicago, IL 60610-1792
1-312-943-5200
1-312-943-5681 Fax
E-Mail: sales@unityusa.com
Web: unityusa.com

# **DISTRIBUTED BY:**




# LIGHTING CATALOG & SPOTLIGHT VEHICLE APPLICATION GUIDE NO. 168-01



**SUPERSEDES CATALOG 168-99** 




















A BRIGHT IDEA FOR ANY VEHICLE SM

© 2001. UNITY MFG. COMPANY



100MM, 510 SERIES	THE BEAM <sub>®</sub>	ROOFLIGHTS, 5" & 6" ROUND13
100MM, 3918, 3919 SERIES		DECKLIGHTS, 5" & 6" ROUND14, 15
5" ROUND, 520 SERIES		POST-MOUNT SPOTLIGHTS, INFO16
6" ROUND, 300 SERIES5	UNITY <sub>®</sub> HID	POST-MOUNT SPOTLIGHTS17, 18 & 20
4"X6", 560, 570, 580, 590, 670, 690 6, 7	THE BEAM <sub>®</sub>	HOW TO INSTALL POST-MOUNT SPOTS19
CUSTOM FIT, H.D. TRUCK8		340, 330, 325 SERIES
COVERS, WIRING KITS, BRACKETS 9		250, 264 SERIES
WORKLIGHTS		CUSTOM FIT DESCRIPTION22
HAND-HELD SPOTLIGHTS11		HOW TO USE APPLICATION LISTING23
WARNING LIGHTS12		TYPICAL LOCATIONS
		APPLICATION LISTINGS24-52
	100MM, 3918, 3919 SERIES	4"X6", 560, 570, 580, 590, 670, 690

#### PASSENGER CAR & TRUCK APPLICATIONS

PASSENGER CAR APPLICATIONS	TRUCK APPLICATIONS, cont.
ACURA	CHRYSLER
AUDI	DAF
BMW	DODGE
BUICK	FORD
CADILLAC24	FREIGHTLINER
CHEVROLET24, 26	GEO
CHRYSLER	GMC
DAEWOO	GRUMMAN OLSON42
DODGE	HINO42
EAGLE	HONDA
FORD	INTERNATIONAL
GEO	ISUZU
HONDA	JEEP
HYUNDAI	KENWORTH
INFINITI	LAND ROVER
KIA	LEXUS
LEXUS	LINCOLN46
MAZDA	MACK
MERCURY	MAZDA
MITSUBISHI	MERCEDES-BENZ
NISSAN	MERCURY
OLDSMOBILE	MITSUBISHI FUSO
PLYMOUTH30	MITSUBISHI46
PONTIAC30	OLDSMOBILE
SAAB	PETERBILT
SUBARU	PLYMOUTH
SUZUKI	PONTIAC
TOYOTA	STERLING 48
VOLKSWAGEN	SUZUKI
VOLVO	TOYOTA
TRUCK ARRUSATIONS	UD
	UNION CITY BODY
ACURA32	VOLKSWAGEN
AM GENERAL32	VOLVO
AUTOCAR	WESTERN STAR
BERING	WHITE GMC
CADILLAC	Willie Givio
CHEVROLET	

**IMPORTANT:** This catalog is based on data accumulated through December, 2000. Additional information may be uncovered which may modify the data provided herein.

Each customer/installer MUST verify the application data on the template sheet that is included in their installation kit.

If the part numbers of the parts the customer/installer has are not <u>EXACTLY</u> the same as the part numbers contained in the information on the template sheet, the customer/installer should <u>NOT</u> proceed with the installation of the spotlight.


Failure to use the proper items could cause damage to the vehicle on which they were improperly installed, and even affect the safety of said vehicle.

This application guide contains a listing of ONLY those vehicles on which a "post-mount" spotlight can be installed, based on data available at the time of printing. Other makes, models and years not listed in this guide may later be available. Please contact UNITY for additional information.

© 2001, UNITY MFG. COMPANY

#### 100MM ROUND NITE-EYES™





NITE-EYES<sup>™</sup> is a broad line of professional quality, competitively priced lights, which includes road lights for virtually any vehicle. Available in 100mm round, 5" round, 6" round and 4"x6" rectangular lights, NITE-EYES road lights include foglights, passing lights, driving lights and off-road lights.

The 100mm NITE-EYES comes in three series, 510, 3918 and 3919. The 510 series features a rugged steel housing with heavy-duty black MECHCOTE® finish, and a sealed beam lamp. The 3918 series features a high-heat plastic housing with a polycarbonate lens. The 3919 series features a zinc die-cast housing with a glass lens.

Classic 5" round NITE-EYES have rugged steel housings with brass bezels, finished in heavy-duty chrome plating. Classic 6" round NITE-EYES also have rugged housings, finished front and back in heavy-duty chrome plating. Multi-piece universal mounting brackets are furnished with both 5" and 6" classic round NITE-EYES.

Designer styled 4"x6" rectangular NITE-EYES feature rugged ABS housings in either heavy-duty chrome plating or Nite-Black™ finish.

NITE-EYES FOGLIGHTS (SAE J583), either clear or amber, are designed to project a wide, flat beam that reduces reflected glare and penetrates fog, rain, snow or dust for greater visibility and added safety.


100 MM RD. NITE-EYES™	LAMP	I FINISH I	PKG.	MNTG.	WIRING PAIR	PART NUMBER	
FOGLIGHTS	DESCRIPTION	Tildioii	i ko.	BRKT(S)	(SIN.)	SINGLE	PAIR
5" 100		Black	Std.	4244-1	OEM	511-1	_
• clear lamp • 35 watts • 3	• clear lamp no. U-4415 • 35 watts • 9,000 cp • 300 hrs. lamp life	Diack	old.	4244-1	Lead	512-1	

NITE-EYES PASSING/AUXILIARY LOW BEAM LIGHTS (SAE J582) are engineered to provide supplemental lighting to low beam headlights. Their precise beams allow greater visibility and added safety under normal driving conditions.

100 MM RD. NITE-EYES™	LAMP	FINISH	PKG.	MNTG.	WIRING PAIR	PART NUMBER	
PASSING LIGHTS	DESCRIPTION	1 1141511	i ko.	BRKT(S)	(SIN.)	SINGLE	PAIR
	• clear lamp no. U-4449 • 22,000 candlepower • 30 watts • 300 hrs. lamp life	Black	Std.	4244-1	OEM Lead	513-1	_

#### 100MM ROUND NITE-EYESTM





NITE-EYES™ FOGLIGHTS (SAE J583), are designed to project a wide, flat beam that reduces reflected glare and penetrates fog, rain, snow or dust for greater visibility and added safety.

100 MM RD. NITE-EYES™ 3918 SERIES	LAMP FINISH	PKG.	MNTG.	WIRING PAIR	PART NUMBER		
FOGLIGHTS	DESCRIPTION	FINISH	FKG.	BRKT(S)	(SIN.)	SINGLE	PAIR
112 mm 112 mm 100 → 1	<ul><li>Clear foglight</li><li>U-893 Bulb</li><li>37.5 watts</li><li>8,000 CP</li><li>200 hrs. lamp life</li></ul>	Black	Std.	Incl.	OEM Lead	_	3918

NITE-EYES FOGLIGHTS (SAE J583), are designed to project a wide, flat beam that reduces reflected glare and penetrates fog, rain, snow or dust for greater visibility and added safety.

100 MM RD. NITE-EYES™ 3919 SERIES	LAMP	FINISH	SH I PKG I	MNTG.	WIRING PAIR (SIN.)	PART NUMBER	
FOGLIGHTS	DESCRIPTION	FINISH		BRKT(S)		SINGLE	PAIR
107 mm 101 mm	<ul> <li>Clear foglight</li> <li>H3 Bulb (U-H3-55)</li> <li>55 watts</li> <li>6,400 CP</li> <li>225 hrs. lamp life</li> </ul>	Black	Std.	Incl.	OEM Lead	3919- 0003	ı

NITE-EYES DRIVING/AUXILIARY HIGH BEAM LIGHTS (SAE J581) are engineered to provide supplemental lighting to high beam headlights. They are for use when there is no opposing traffic and/or for rallying, racing or off-road use.

100 MM RD. NITE-EYES™ 3919 SERIES	LAMP	FINISH PKG	PKG. MNTG. BRKT(S)	MNTG.	WIRING PAIR	PART NUMBER	
DRIVING LIGHTS	DESCRIPTION	FINISH		(SIN.)	SINGLE	PAIR	
	<ul><li>H3 Bulb (U-H3-55)</li><li>55 watts</li><li>56,000 CP</li><li>225 hrs. lamp life</li></ul>	Black	Std.	Incl.	OEM Lead	3919- 0004	_

#### 5" ROUND NITE-EYES™





NITE-EYES™ FOGLIGHTS (SAE J583), either clear or amber, are designed to project a wide, flat beam that reduces reflected glare and penetrates fog, rain, snow or dust for greater visibility and added safety.

5" RD. NITE EYES™	LAMP	FINISH	PKG.	MNTG.	WIRING PAIR	PART NUMBER	
FOGLIGHTS	DESCRIPTION	THUSH	r KO.	BRKT(S)	(SIN.)	SINGLE	PAIR
<b>──</b> 5.0" <b>── ■</b> 2.8" <b>▶</b>	• amber lamp no. U-4415A	Chrome	Std.	9929(2)	Standard	520A	520AP
	• 35 watts • 7,000 cp		Retail	9929(2)	Standard	_	531-2
	300 hours lamp life		Netali	9929(2)	Deluxe 3674	_	521-2
( 5" ) 6.1"	• clear lamp no. U-4415		Std.	9929(2)	Standard	520C	520CP
	• 35 watts • 9,000 cp	Chrome	Retail	9929(2)	Standard	_	533-2
	300 hours lamp life			9929(2)	Deluxe 3674	_	523-2

NITE-EYES PASSING/AUXILIARY LOW BEAM LIGHTS (SAE J582) are engineered to provide supplemental lighting to low beam headlights. Their precise beams allow greater visibility and added safety under normal night driving conditions.

5" RD. NITE EYES™	LAMP	FINISH	BKG	PKG.   MNIG.   PAIR		PART NUMBER	
PASSING LIGHTS	DESCRIPTION	1 1141311	r KO.		SINGLE	PAIR	
5"	• clear lamp no. U-4449 • 30 watts • 22,000 cp • 300 hours lamp life	Chrome	Std.	9929(2)	Standard	520C- 4449	520CP- 4449

NITE-EYES OFF-ROAD LIGHTS, are *not* legal for use on public streets or highways. They feature high-intensity, specially-focused beams that enable you to see in the darkest rural areas.

5" RD. NITE EYES™	LAMP	FINISH	PKG.	MNTG. BRKT(S)	WIRING PAIR	PART NUMBER	
OFF-ROAD LIGHTS	DESCRIPTION	TINISH	rko.		(SIN.)	SINGLE	PAIR
• clear lamp no. U-4509 • 100 watts • 110,000 cp • 25 hours lamp life	clear lamp no. U-4509     100 watts	Chrome -	Std.	9929(2)	Standard	520SC	520SCP
	l ' '		Retail		3674 Deluxe	_	526-2
5"	MULTI-FUNCTION HO	FINISH	SINGLE PART NO.				
	• 5" Diameter less lamp, for SAE FOWYZ				Chrome	3908	



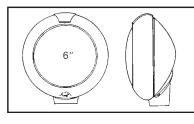


NITE-EYES™ FOGLIGHTS (SAE J583), either clear or amber, are designed to project a wide, flat beam that reduces reflected glare and penetrates fog, rain, snow or dust for greater visibility and added safety.

6" RD. NITE EYES™ FOGLIGHTS	LAMP DESCRIPTION	FINISH	PKG.	MNTG. BRKT(S)	WIRING PAIR (SIN.)	PART NUMBER	
		1 1141311	rko.			SINGLE	PAIR
1 • 35 watts	amber lamp no. U-4412A		Std.	9929(2)	Standard	300A	300AP
	• 35 watts • 8,800 cp • 300 hours lamp life	Chrome	Retail	9929(2)	Standard	_	311-2
$\left( \begin{array}{c} \left( \begin{array}{c} 6^{\prime\prime} \\ \end{array} \right) \right) \left( \begin{array}{c} \\ \end{array} \right) \begin{array}{c} \\ 6.5^{\circ\prime} \end{array}$				9929(2)	Deluxe 3674	_	301-2
	• clear lamp no. U-4412 • 35 watts • 11,000 cp • 300 hours lamp life	Chrome -	Std.	9929(2)	Standard	300C	300CP
			Retail	9929(2)	Deluxe 3674	_	303-2

NITE-EYES OFF-ROAD LIGHTS, are *not* legal for use on public streets or highways. They feature high-intensity, specially-focused beams that enable you to see in the darkest rural areas.

6" RD. NITE EYES™	LAMP	FINISH	PKG.	MNTG.	WIRING PAIR	PART NUMBER	
OFF-ROAD LIGHTS	DESCRIPTION	FINISH	FKG.	BRKT(S)	(SIN.)	SINGLE	PAIR
	• clear lamp no. U-4537-2 • 100 watts • 200,000 cp	Chrome	Std.	9929(2)	Std.	300SC	300SCP
6"	• 25 hours lamp life		Retail	9929(2)	3674 Deluxe	_	305-2
	clear lamp no. U-4049		Std.	9929(2)	Std.	300C-4049	300CP- 4049
	• 150 watts • 300,000 cp • 15 hours lamp life	Chrome	Retail	9929(2)	3674 Deluxe	_	302-2
			Retail	9929(2)	Std.		312-2



NITE-EYES HOUSINGS							
MULTI-FUNCTION HOUSINGS ONLY : APPLICATIONS	FINISH	SINGLE PART NO.					
6" Diameter less lamp, for SAE FOWYZ	Chrome	8808					





NITE-EYES™ FOGLIGHTS (SAE J583), either clear or amber, are designed to project a wide, flat beam that reduces reflected glare and penetrates fog, rain, snow or dust for greater visibility and added safety.

4" x 6" NITE-EYES™	LAMP	FINISH	PKG.	MNTG.	WIRING PAIR	PART N	UMBER								
FOGLIGHTS	DESCRIPTION	FINISH	PKG.	BRKT(S)	(SIN.)	SINGLE	PAIR								
			Std.	Stud	(OEM Lead)	_	_								
6.6" → 3.3"→		Chrome	Siu.	3605(2)	Standard	561-1	561-2								
	amber halogen lamp	Cilionie	Retail	3605(2)	Standard	_	671-2								
4" x 6"	no. U-H9415A • 37.5 watts		Retail	3003(2)	Deluxe 3674	_	571-2								
	• 9,600 candlepower		Std.	Stud	(OEM Lead)	36003	_								
560, 570 & 670 SERIES:	• 200 hours lamp life	Black	Siu.	3605(2)	Standard	581-1	581-2								
CHROME		Віаск						Retail	3605(2)	Standard	_	691-2			
			Retail	3003(2)	Deluxe 3674	_	591-2								
				Std.	Stud	(OEM Lead)	_	_							
	<ul> <li>clear halogen lamp no. U-H9415</li> <li>37.5 watts</li> <li>12,000 candlepower</li> </ul>	• clear halogen lamp no. U-H9415   • 37.5 watts	no. U-H9415	Chrome	Sid.	3605(2)	Standard	562-1	562-2						
				no. U-H9415						clear halogen lamp	Retail	3605(2)	Standard	_	672-2
4" x 6"						retail	3003(2)	Deluxe 3674	_	572-2					
				Std.	Stud	(OEM Lead)	36004	_							
580, 590 & 690 SERIES: NITE-BLACK™	• 200 hours lamp life	Black	Old.	3605(2)	Standard	582-1	582-2								
NITE-BLACK***		Diack	Retail	3605(2)	Standard	_	692-2								
			Retail	3003(2)	Deluxe 3674	_	592-2								
		MULT		I HOUSINGS CATIONS	S ONLY :	FINISH	PART NO. SINGLE								
4" x 6" Housing	4" x 6" Housing			r housing le	ss lamp,	Chrome	560-1								
		for use with SAE FOYZ					580-1								





NITE-EYES™ DRIVING/AUXILIARY HIGH BEAM LIGHTS (SAE J581) project a long, narrow beam that extends beyond the range of high-beam headlights. They are for use when there is no opposing traffic and/or for racing, rallying or off-road use.


4" x 6" NITE-EYES™ DRIVING/AUX.	LAMP	FINISH	PKG.	MNTG	WIRING PAIR	PART N	UMBER
HIGH BEAMS	DESCRIPTION	THUGH	1110.	BRKT(S)	(SIN.)	SINGLE	PAIR
			Std.	Stud	(OEM Lead)	_	_
		Chrome	Siu.	3605(2)	Standard	563-1	563-2
4" x 6"	clear halogen driving lamp no. U-H9420     50 watts	Retail	3605(2)	Standard	_	673-2	
			Retail	3003(2)	Deluxe 3674	_	573-2
	• 50,000 candlepower		Std.	Stud	(OEM Lead)	36005	_
4" x 6"	• 200 hours lamp life	Black	Siu.	3605(2)	Standard	583-1	583-2
4 * 0		Diack	Retail	3605(2)	Standard	_	693-2
			Retail	3003(2)	Deluxe 3674	_	593-2

NITE-EYES OFF-ROAD LIGHTS, are *not* legal for use on public streets or highways. They feature high-intensity, specially-focused beams that enable you to see in the darkest rural areas.

4" x 6" NITE-EYES™	LAMP	FINISH	PKG.	MNTG	WIRING PAIR	PART NUMBER		
OFF-ROAD LIGHTS	DESCRIPTION	THUST	PNO.	BRKT(S)	(SIN.)	SINGLE	PAIR	
			Std.	Stud	(OEM Lead)	_	_	
411011		Chrome	Siu.	3605(2)	Standard	564-1	564-2	
4" x 6"	clear halogen lamp no. U-H9405     50 watts     100,000 candlepower     100 hours lamp life	Cilionie	Retail	3605(2)	Standard	_	674-2	
			Retail	3003(2)	Deluxe 3674	_	574-2	
			Std.	Std	Stud	(OEM Lead)		_
4" x 6"			Black	Sta.	3605(2)	Standard	584-1	584-2
		Didok	Retail	3605(2)	Standard	_	694-2	
			Retail	3003(2)	Deluxe 3674	_	594-2	

# CUSTOM-FIT NITE-EYES™ FOR H.D. TRUCKS






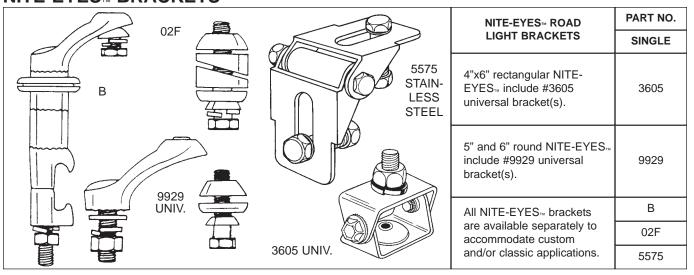
H.D. TRUCK APPLICATIONS	LAMP TYPE	HOUSING/BEZEL FINISH	WIRE LEAD	STD. PKG. QTY.	UNITY PART NO.
FREIGHTLINER CENTURY, CLASSIC, FLC, FLD; INTER-	AMBER FOG	BLACK W/BLACK BEZEL	PACKARD 2 WIRE	12	36003
NATIONAL 2000 SERIES, 8000 SERIES, KENWORTH T300, T600, T800, W900;	CLEAR FOG	BLACK W/BLACK BEZEL	PACKARD 2 WIRE	12	36004
MACK ALL EXCEPT CH AND R MODEL IN BUMPER	DRIVING	BLACK W/BLACK BEZEL	PACKARD 2 WIRE	12	36005
VOLVO VN	CLEAR FOG	BLACK W/BLACK BEZEL	PACKARD 2 WIRE	12	36032
VOLVO VN	DRIVING	BLACK W/BLACK BEZEL	PACKARD 2 WIRE	12	36033
DETEDDII T 207	CLEAR FOG	BLACK W/CHROME BEZEL	PACKARD 2 WIRE	12	36056
PETERBILT 387	DRIVING	BLACK W/CHROME BEZEL	PACKARD 2 WIRE	12	36057
FREIGHTLINER CENTURY, CLASSIC, FLC, FLD; INTER-	AMBER FOG	BLACK W/CHROME BEZEL	PACKARD 2 WIRE	12	36058
NATIONAL 2000 SERIES, 8000 SERIES, KENWORTH T300, T600, T800, W900;	CLEAR FOG	BLACK W/CHROME BEZEL	PACKARD 2 WIRE	12	36059
MACK ALL EXCEPT CH AND R MODEL IN BUMPER	DRIVING	BLACK W/CHROME BEZEL	PACKARD 2 WIRE	12	36060
	AMBER FOG	BLACK W/BLACK BEZEL	PACKARD 1 WIRE	12	36061
PETERBILT ALL EXCEPT 387 (1 WIRE THROUGH 1999)	CLEAR FOG	BLACK W/BLACK BEZEL	PACKARD 1 WIRE	12	36062
	DRIVING	BLACK W/BLACK BEZEL	PACKARD 1 WIRE	12	36063
	AMBER FOG	BLACK W/CHROME BEZEL	PACKARD 1 WIRE	12	36064
PETERBILT ALL EXCEPT 387 (1 WIRE THROUGH 1999)	CLEAR FOG	BLACK W/CHROME BEZEL	PACKARD 1 WIRE	12	36065
	DRIVING	BLACK W/CHROME BEZEL	PACKARD 1 WIRE	12	36066
	AMBER FOG	BLACK W/BLACK BEZEL	PACKARD 2 WIRE	12	36067
WESTERN STAR	CLEAR FOG	BLACK W/BLACK BEZEL	PACKARD 2 WIRE	12	36068
	DRIVING	BLACK W/BLACK BEZEL	PACKARD 2 WIRE	12	36069
PETERBILT ALL EXCEPT 387	CLEAR FOG	BLACK W/CHROME BEZEL	PACKARD 2 WIRE	12	36070
(TWO WIRE LEAD 2000 & BEYOND)	DRIVING	BLACK W/CHROME BEZEL	PACKARD 2 WIRE	12	36071
	CLEAR FOG	CHROME W/CHROME BEZEL	PACKARD 2 WIRE	6	8815-0003
KENWORTH T2000	CLEAR FOG	BLACK W/CHROME BEZEL	PACKARD 2 WIRE	6	8815-0004
	CLEAR FOG	BLACK W/BLACK BEZEL	PACKARD 2 WIRE	6	8815-0005



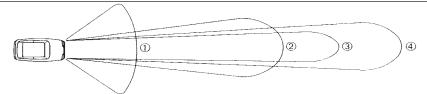
#### NITE-EYES... ROAD LIGHT COVERS & WIRING KIT



#### NITE-EYES THE BRACKETS



#### NITE-EYES THE BEAM PATTERNS



- ① FOGLIGHTS (either clear or amber) are designed to project a wide, flat beam that reduces reflected glare and penetrates fog, rain, snow or dust for greater visibility and added safety.
- ② HEADLIGHTS project a narrower, longer beam suitable for normal night driving conditions.
- ③ PASSING LIGHTS are engineered to provide supplemental lighting to lowbeam headlights. Their precise beams allow greater visibility and added safety under normal night driving conditions.

 DRIVING LIGHTS project a long, narrow beam that extends beyond the range of high-beam headlights. They are for use when there is no opposing traffic and/or for racing, rallying or off-road use.

NOTE: OFF-ROAD LIGHTS are *not* legal for use on public streets or highways. They feature high-intensity, specially-focused beams that enable you to see in the darkest rural areas.

# NITE-EYES TM WORKLIGHTS





NITE-EYES™ WORKLIGHTS	YES™ WORKLIGHTS LAMP DESCRIPTION		PKG.	PART NUMBER	
MITE-ETES WORKLIGHTS	LAWIF DESCRIPTION	FINISH	TYPE	SINGLE	PAIR
100mm 510 Series	• clear narrow flood lamp no. U-4406 • 35 watts • 600 cp • 300 hours lamp life	Black	Std.	515-1	_
and the same of th	• clear narrow flood lamp no. U-4411 • 35 watts • 3,000 cp • 300 hours lamp life	Black	Std.	516-1	_
5.0"	• clear wide flood lamp no. U-H7606 • 50 watts • 1,000 cp • 400 hours lamp life	Black	Std.	517-1	_
4.6"	<ul><li>clear halogen flood lamp no. U-H7610</li><li>50 watts</li><li>5,200 cp</li><li>400 hours lamp life</li></ul>	Black	Std.	518-1	_
5.0"     2.8"	<ul><li>clear narrow flood lamp no. U-4411</li><li>35 watts • 3,000 cp</li><li>300 hours lamp life</li></ul>	Chrome	Std.	520C-4411	_
5"	<ul> <li>clear halogen flood lamp no. U-H7610</li> <li>50 watts • 5,200 cp • 400 hrs. lamp life</li> <li>pushbutton switch w/waterproof boot</li> </ul>	Chrome	Retail	3907	_
6.3"   4.4"	• clear narrow flood lamp no. U-4419 • 35 watts • 1,600 cp • 300 hours lamp life	Chrome	Std.	300C-4419	_
6.5"	• clear halogen flood lamp no. U-H7619 • 50 watts • 6,000 cp • 400 hrs. lamp life • pushbutton switch w/waterproof boot	Cilionie	oiu.	8807	_
4" x 6"	• clear halogen lamp no. U-H9411 • 50 watts	Chrome	Std.	565-1	565-2
4" x 6"	<ul><li>5,400 candlepower</li><li>400 hours lamp life</li></ul>	Nite-Black™	Std.	585-1	585-2







UNILITE<sub>™</sub> hand-held spotlights provide top quality, weatherproof, reliable, portable lighting for any vehicle. The rugged, chrome-plated, die-cast zinc housing includes a convenient built-in hanger. Available with either a 33,000 or halogen 100,000 candlepower lamp, a standard on-off switch or a special momentary switch, and either a 10' straight or a 12 1/2' coiled cord. Model 7513 comes without a plug, and is designed to be hard-wired to the vehicle. All other models include a plug, which fits any vehicle's cigarette lighter receptacle, and allows the user to store their UNILITE in the glove compartment. UNILITE comes in colorful retail packaging.

UNILITE™ HAND-HELD SPOTLIGHTS	LAMP DESCRIPTION	HOUSING FINISH	SWITCH TYPE	CORD TYPE	PART NUMBER
DEPTH 3.0"	clear spotlight lamp		Standard	10' Straight	772
	no. U-7400-1	Chrome	On-Off	12 ½' Coiled	772K12
	• 33,000 candlepower • 300 hours lamp life	Cilionie	Momentary	10' Straight	772S
8.1"	- 300 flours famp life			12 ½' Coiled	772SK12
			Standard	10' Straight	772-H
	<ul> <li>clear halogen spotlight lamp no. U-H7604</li> </ul>	On-Off	On-Off	12 ½' Coiled	772K12-H
	• 50 watts	Chrome		10' Straight	772S-H
	• 100,000 candlepower • 100 hours lamp life		Momentary	12 ½' Coiled	7513
772 OLIVILO. 5 NOOND				12 ½' Coiled	772SK12-H

## UNIBEACON™ WARNING LIGHTS (SAE J845)



UNIBEACON™ classic rotating warning lights are available in 5" diameter single, two and four lamp models, with either incandescent or halogen lamps. The RV15 series is available with either standard permanent mounting, or magnetic mounting with a 10' cord that plugs into any standard vehicle cigarette lighter receptacle. It features a chrome plated base with a LEXAN® dome, available in amber, blue and red. RV25 and RV45 series are available with standard permanent mounting, and feature stainless steel bases with LEXAN® domes available in amber, blue and red. All UNIBEACON lights feature a continuous duty enclosed motor with direct drive and a protective slip clutch.

UNIBEACON™ WARNING LIGHTS	LAMP DESCRIPTION	MOUNTING	DOME/LENS COLOR	PART NUMBER
	(1) clear incandescent lamp		AMBER	RV15A
6.1"	no. U-7400-1	STANDARD PERMANENT	BLUE	RV15B
	• 35 watts	LINIMANENT	RED	RV15R
	<ul><li>33,000 candlepower</li><li>90 flashes per minute</li><li>glare shield for dash mount</li></ul>		AMBER	RV15AM
		MAGNETIC W/10' CORD	BLUE	RV15BM
/ (( <) ) \ _I	included	W/10 CORD	RED	RV15RM
7.0"	(1) clear halogen lamp		AMBER	RV15A-H
	no. U-H7600	STANDARD PERMANENT	BLUE	RV15B-H
\ \ \	• 37.5 watts	LINIMANENT	RED	RV15R-H
	<ul><li>60,000 candlepower</li><li>90 flashes per minute</li></ul>		AMBER	RV15AM-H
RV15 SERIES	S aloro chield for doch mount	MAGNETIC W/10' CORD	BLUE	RV15BM-H
(1) 5" ROUND	included	W/10 CORD	RED	RV15RM-H
8.5"	(2) clear incandescent lamps no. U-7400-1		AMBER	RV25A
	<ul> <li>35 watts each</li> <li>33,000 candlepower ea.</li> <li>100 flashes per minute</li> <li>glare shield for dash mount included</li> </ul>	STANDARD PERMANENT	BLUE	RV25B
8.5"			RED	RV25R
	(2) clear halogen lamps     no. U-H7600		AMBER	RV25A-H
RV25 SERIES	• 37.5 watts ea. • 60,000 candlepower ea.	STANDARD PERMANENT	BLUE	RV25B-H
(2) 5" ROUND	100 flashes per minute		RED	RV25R-H
11.0"	• (4) clear incandescent lamps no. U-7400-1		AMBER	RV45A
	• 35 watts each • 33,000 candlepower ea.	STANDARD PERMANENT	BLUE	RV45B
9.6"	100 flashes per minute with longer dwell per flash		RED	RV45R
9.0	• (4) clear halogen lamps no. U-H7600		AMBER	RV45A-H
	• 37.5 watts ea. • 60,000 candlepower ea.	STANDARD PERMANENT	BLUE	RV45B-H
RV45 SERIES (4) 5" ROUND	100 flashes per minute with longer dwell per flash		RED	RV45R-H

FLASHER Includes flasher, flasher bracket, switch, wiring, and instructions to lights for either alternating or unison flashing.			uctions to connect two	5588	
PART NO. PM-1 Pipe-Mount Bracket for RV15, RV25			PART NO. 2784	Magnetic Mounting	Kit for RV15
PART NO. SL-1 Self-Leveling Bracket for RV15, RV25			PART NO. 2790	Magnetic Mounting	Kit for RV25





# THE BEAM® ROOFLIGHTS (SAE J591)

Instant-aimable light, when and where you want it. The interior control handle, with finger-tip switch, provides both safety and convenience. THE BEAM<sub>®</sub> rooflights feature 360° continuous vertical rotation and 180° horizontal adjustment. Available in 5" round and 6" round models, with an 'O' ring, leak-proof design. Both models are available with either 'standard' 2 3/4" roof clearance (measured from top of roof surface to bottom of headliner) or 'shorty' 3/4" roof clearance (which is designed for vehicles with flush or no headliner). Easily installed, each unit comes complete with a universal mounting bracket no. 2874, template, and installation instructions.

THE BEAM® ROOFLIGHTS	TYPE	LAMP DESCRIPTION	HOUSING FINISH	ROOF CLEAR.	PART NUMBER
	5"	• clear halogen lamp no. U-H7604 • 50 watts	Chrome	2¾"	U250-H
	Spot	• 100,000 candlepower • 100 hours lamp life	Cilionie	3/4"	U250R-H
7.7"		clear halogen lamp no. U-H7635     50 watts	Chrome or Black	23/4"	375
7.1"	6"	• 160,000 candlepower • 100 hours lamp life	Add -0002 to No. for Black Housing	3/4"	375R
5.1"	Spot	clear halogen lamp no. U-7682     100 watts	Chrome or Black	23/4"	380
5" STANDARD 6" SHORTY		• 245,000 candlepower • 100 hours lamp life	Add -0002 to No. for Black Housing	3/4"	380R

#### THE BEAM® DECKLIGHTS





THE BEAM® decklights are designed for those applications where an interior control handle isn't possible or desirable. They feature an E-Z grip knob and a unit-mounted switch to provide aimable light when and where you want it.

THE BEAM decklights rotate through 360° horizontally and 180° vertically. There are five different mounting brackets to choose from, accommodating virtually any mounting surface. Lights with magnetic bracket, no. 7003, come complete with a 12' cord. There is a 3" round bracket, no. 7036, and a 2" square bracket, no. 7037, for use on flat horizontal surfaces. The clamp bracket, no. 7038, fits 11/8"–11/2" O.D. pipe, while the angle bracket, no. 7039, fits any flat vertical surface.

Heavy-duty chrome finish on non-corrosive materials make THE BEAM decklights ideal for marine applications.

#### THE BEAM® DECKLIGHTS

THE BEAM® DECKLIGHTS	TYPE	LAMP DESCRIPTION	HOUSING FINISH	BRACKET TYPE	PART NUMBER
		clear spotlight lamp no.		Angle	5AG-A
<b>←</b> 5.6" <b>→</b>		U-4405		Clamp	5AG-C
		• 30 watts	Chrome	Magnetic	5AG-M
$\downarrow$		• 50,000 candlepower		Round	5AG-R
	5"	• 100 hours lamp life		Square	5AG-S
7.8"	Spot	clear halogen lamp no.		Angle	5AG-A-H
i 'i'		U-H7604		Clamp	5AG-C-H
		• 50 watts	Chrome	Magnetic	5AG-M-H
		• 100,000 candlepower		Round	5AG-R-H
		• 100 hours lamp life		Square	5AG-S-H
		clear floodlight lamp no.		Angle	5AG-A-4406
5AG SERIES: 5" ROUND		U-4406		Clamp	5AG-C-4406
		35 watts	Chrome	Magnetic	5AG-M-4406
		600 candlepower		Round	5AG-R-4406
ANGLE BRACKET	5"	• 300 hours lamp life		Square	5AG-S-4406
T #7039: Fits any flat	Flood	clear halogen lamp no.		Angle	5AG-A-H7606
3.0" (A) vertical surface		U-H7606		Clamp	5AG-C-H7606
<b>★</b> (A) =1½"		• 50 watts	Chrome	Magnetic	5AG-M-H7606
		• 1,000 candlepower		Round	5AG-R-H7606
		<ul> <li>400 hours lamp life</li> </ul>		Square	5AG-S-H7606
CLAMP BRACKET		<ul> <li>clear spot/flood combina-</li> </ul>		Angle	5AG-A-4700
#7038: Fits	5"	tion lamp no. U-4700		Clamp	5AG-C-4700
1%"-1½" O.D. pipe	Spot & Flood with 3-Way	<ul><li>100/100 watts</li><li>72,000/30,000 candle-</li></ul>	Chrome	Magnetic	5AG-M-4700
	Switch	power		Round	5AG-R-4700
MACNITIO		<ul> <li>25/25 hours lamp life</li> </ul>		Square	5AG-S-4700
MAGNETIC BRACKET		<ul> <li>clear spot/flood combina-</li> </ul>		Angle	AG-A-4007
#7003:	6"	tion lamp no. U-4007		Clamp	AG-C-4007
95 lb. Pull	Spot & Flood with 3-Way	<ul><li>100/100 watts</li><li>200,000/50,000 candle-</li></ul>	Chrome	Magnetic	AG-M-4007
Rating	Switch	power		Round	AG-R-4007
		• 25/25 hours lamp life		Square	AG-S-4007





# THE BEAM® DECKLIGHTS

THE BEAM® DECKLIGHTS	TYPE	LAMP DESCRIPTION	HOUSING FINISH	BRACKET TYPE	PART NUMBER
6.1"		clear spotlight_lamp no.		Angle	AG-A
		U-4435		Clamp	AG-C
1		• 35 watts	Chrome	Magnetic	AG-M
		<ul><li>75,000 candlepower</li><li>100 hours lamp life</li></ul>		Round	AG-R
(0 ( ) (0)		100 flours famp file		Square	AG-S
9.0"		clear halogen spotlight		Angle	AG-A-H
	6"	lamp no. U-H7635		Clamp	AG-C-H
	Spot	• 50 watts	Chrome	Magnetic	AG-M-H
	Opor	• 160,000 candlepower		Round	AG-R-H
	_	100 hours lamp life		Square	AG-S-H
40.055150 01.501115		clear halogen spotlight		Angle	AG-A-7682
AG SERIES: 6" ROUND		lamp no. U-7682		Clamp	AG-C-7682
A		• 100 watts	Chrome	Magnetic	AG-M-7682
ROUND		• 245,000 candlepower		Round	AG-R-7682
BRACKET		100 hours lamp life		Square	AG-S-7682
#7036		clear floodlight lamp no.		Angle	AG-A-4413
		U-4413		Clamp	AG-C-4413
		• 35 watts	Chrome	Magnetic	AG-M-4413
2½" 3½"		• 1,100 candlepower		Round	AG-R-4413
		300 hours lamp life		Square	AG-S-4413
<u> </u>		clear halogen floodlight		Angle	AG-A-H7609
	6"	lamp no. U-H7609		Clamp	AG-C-H7609
	Flood	• 50 watts	Chrome	Magnetic	AG-M-H7609
SQUARE		<ul><li>2,200 candlepower</li><li>400 hours lamp life</li></ul>		Round	AG-R-H7609
BRACKET #7037		400 flours famp file		Square	AG-S-H7609
#1031		clear halogen floodlight		Angle	AG-A-H7619
A - 10/200		lamp no. U-H7619		Clamp	AG-C-H7619
2.0" 11532"		• 50 watts	Chrome	Magnetic	AG-M-H7619
		<ul><li>6,000 candlepower</li><li>400 hours lamp life</li></ul>		Round	AG-R-H7619
<u> </u>		- +00 Hours lattip life		Square	AG-S-H7619

### **POST-MOUNT SPOTLIGHTS (SAE J591)**





UNITY® has provided top quality emergency and auxiliary lighting products for over 80 years, and our postmount spotlights have been the choice of the majority of police, fire and utility departments for decades.

UNITY<sub>®</sub>HID and THE BEAM<sub>®</sub> post-mount spotlights are the <u>only</u> emergency/auxiliary lighting products that offer the convenience and safety of instant aimable light when and where you want it. The interior control handle with fingertip switch provides 340° (UNITY<sub>®</sub>HID) or 360° continuous (THE BEAM<sub>®</sub>) horizontal rotation and up to 120° of vertical adjustment.

THE BEAM post-mount spotlights provide up to 245,000 candlepower per light, and combine searchlight, and takedown-light functions all in one powerful light for optimum safety and convenience. The halogen sealed beam lamps (6" round, 5" round, and 4"x6" rectangular) come in rugged housings that have heavy duty chrome plating, front <u>and</u> back, to provide unmatched performance, reliability and durability. They are available in universal fit series as well as custom-fit specific part numbers.

The new designer-styled 325/330 series 6" round spotlights feature a head assembly made of high impact ABS with a heavy-duty chrome finish. They are designed to compliment both modern and classic vehicles, provide long service life, and simplify bulb changes. The 325 series features a 6" halogen lamp, no. U-H7635, providing 160,000 candlepower, 50 watts and 100 hours lamp life.

The upgrade 330 series features a 6" halogen lamp, no. U-7682, which utilizes an H3 bulb for availability and economy; it is rated at 245,000 candlepower, 100 watts and 100 hours lamp life. The lamp has a polycarbonate lens that is break resistant...virtually indestructable. The lens material contains a U.V. ray inhibitor to prevent clouding or yellowing. The 330 series has a sharper beam pattern with less glare.

There are pre-engineered installation kits, including specific mounting brackets, for both right hand and left hand applications. Typical mounting locations are illustrated on page 23 of this catalog. Specific ordering information by application is available on pages 24-52.

UNITY works closely with the OE vehicle manufacturers every year to ensure that the their post-mount spotlights are available for today's new generation of police and fire/rescue vehicles, as well as passenger cars, light trucks, sport utility vehicles, and heavy-duty trucks. Both UNITY®HID and THE BEAM® post-mount spotlights are street legal, and are truly A BRIGHT IDEA FOR ANY VEHICLESM.





# 

#### More Powerful Beam

The new 340 series of UNITY®HID High Intensity Discharge Spotlights can virtually turn night into day for maximum performance and safety. At 600,000 candlepower, they are 2.45-3.75 times as powerful as a 6" Halogen and 6 times as powerful as a 5" halogen light. They carry a 5 year warranty, so they shine brighter and last longer, the latest BRIGHT IDEA FOR ANY VEHICLEsm from Unity!

UNITY®HID spotlights are rated at 600,000 candlepower each so you see better and work safer at night. HID spotlights have a whiter, brighter light (higher color temperature), which means color rendition is truer and closer to that in natural daylight. The beam pattern is a more clearly defined round spot, allowing higher intensity and maximum range.

#### **Specially Designed Circuitry**

Only 35 watts is needed to power UNITY®HID spotlights. The specially designed ballast, which mounts under the hood, maintains proper current to the bulb, and provides 'instant on' at 85% of the maximum beam power. This allows you to go to work at the flip of a switch... no waiting for warm up! Restarts instantly. The circuitry is a closed system that requires no additional wiring during installation or servicing: if you install and service our current spotlights, UNITY®HID spotlights require no additional expertise.



#### POST-MOUNT SPOTLIGHTS





#### Installation

The 340 series UNITY®HID spotlights can be installed as retro-fit upgrades to existing UNITY® THE BEAM® postmount spotlights or as new installations. New installations require installation kits. Custom fit applications are also available in UNITY®HID models. The hi-voltage ballast (the black box on the firewall on the left in the illustration shown below) mounts easily under the hood on the firewall or inner fender. On retro-fit units, simply remove the existing head and shaft, leaving the interior handle wired, and install the new head and shaft through the existing shaft hole using the same mounting bracket. Reattach the handle, mount the ballast under the hood, and you're ready to experience 600,000 candlepower of white light.

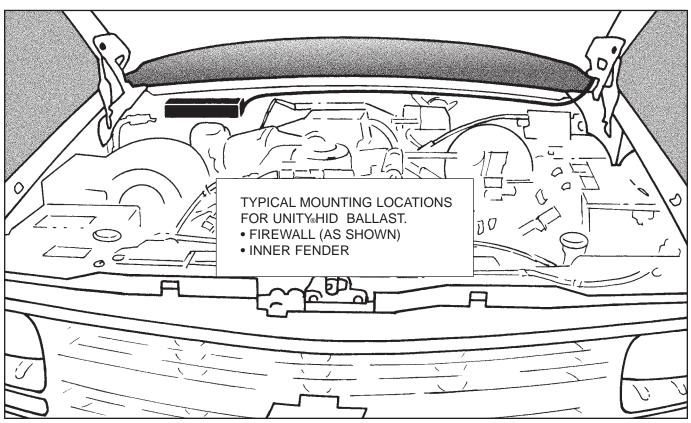
#### **Operation**

UNITY<sub>®</sub>HID spotlights come with an interior control handle providing instant, aimable light. They provide 340° of horizontal rotation and up to 120° of vertical adjustment so you are able to position the light where you need it.

#### Life

UNITY®HID bulbs are rated at 5,000 hours lamp life while most popular halogen spotlight bulbs are rated at 100 hours. The attractive heavy-duty chrome housing provides outstanding corrosion protection. A special plastic lens protects against damage, while the replaceable bulb minimizes the cost of ownership.

# CTHOLLOGE CILINATUU





#### **HOW TO INSTALL POST-MOUNT SPOTLIGHTS**

Every year, when vehicle manufacturers introduce the new models for the coming year, UNITY's application engineers have already been hard at work behind the scenes determining exactly where post-mount spotlights can be safely mounted on these new vehicles.

We take into consideration <u>all</u> current applicable Federal Motor Vehicle Safety Standards, and select the mounting position that will make the spotlight most useful, aided by the experience gained in over 80 years in the emergency and auxiliary lighting business.

A template is then developed, and is included in the installation kit so that the attaching bracket may be properly mounted in the selected location. The bracket utilized, whether existing or new, will be one which provides the proper angle of entry and also provides a shaft hole that is parallel to the ground. A drill guide is also included in the installation kit, so that positioning and drilling the shaft hole is predetermined by the bracket. In addition to the bracket, template, and drill guide, the installation kit includes: mounting screws; gasket(s) when required; a wire clip; finish trim pieces for the vehicle interior; and outside door notch molding for select models.

Once the shaft hole has been properly drilled, the spotlight shaft is inserted through the hole, and the interior control handle is attached to the spotlight shaft. Lastly, wiring is completed and the final adjustments are made.

On UNITY HID spotlights, you mount the specially designed ballast under the hood. The circuitry is a closed system that requires no additional wiring during installation.

During the original engineering mounting position process, the proper shaft length for the spotlight is determined, so that the interior control handle can move in the proper arc and not come in contact with the vehicle. At the same time, the handle position is one that is both easily accessible and safe when the vehicle's occupants correctly utilize their seat belts!

Roof-mount spotlights are installed in much the same fashion as post-mount spotlights. The major differences are that the shaft hole is drilled vertically straight through the roof, and universal brackets are included with the roof-mount spotlights so that separate installation kits are not required.

#### **INSTALLATION GUIDES AVAILABLE**

UNITY®HID and THE BEAM® post-mount spotlights can easily be installed by any D•I•Y or mechanic who follows the complete, illustrated instructions included with each installation kit.

In addition, UNITY has two VHS training videos that have been specifically designed to train individuals on the proper procedures used to install post-mount spotlights. They are designed for THE BEAM® but also apply to installing UNITY®HID spotlights. The only difference is in mounting the HID ballast under the hood.

Video No. 3725 runs eleven minutes, and provides complete, step-by-step installation instructions for Dolt- Yourselfers and professional installers/mechanics.

Video No. 3726 runs six minutes, and provides training for vehicle manufacturing assembly line workers. Training begins when the vehicle arrives at the installation station with pre-drilled mounting screw and spotlight shaft holes. The instructions proceed step-by-step through spotlight installation on the vehicle, electrical hook-up, and final adjustments.



# **POST-MOUNT SPOTLIGHTS (SAE J591)**



	ONI					
UNITY <sub>®</sub> HID POST-MOUNT SPOTLIGHTS	LAMP DESCRIPTION	HOUSING FINISH	PART NUMBER	SHAFT LE	NGTH (IN.) B	
5.0"			340A	6 ½	12	
			340A 340B	4 3/4	10 1/4	
			340C	10 %	15 ½	
			340CL	10 78	15 ½	
<b>1</b> • • • • • • • • • • • • • • • • • • •	• clear UNITY₀HID spotlight		340CL 340F	15 %	20 ½	
6.3"			340FP	17 %	20 1/2	
	lamp no. U-7693		340G	14	19 ½	
7.0"			340GM	9	14 ½	
	• 35 watts	Chrome	340H	5 7/8	11 3/8	
	• 600,000 candlepower		340K	7 %	12 ½	
	• 5,000 hours lamp life		340MS	18 %	23 3/4	
<b>←</b> A →	5,000 flours lamp life		340N	4 1/4	9 1/8	
			340OS	21 1/8	26	
<b>←</b> B <b>→</b>			340P	12 %	17 ½	
			340PL	12 78	17 1/2	
6" ROUND: 340 SERIES		1	340V	7 ½	17 72	
		+			NGTH (IN.)	
THE BEAM® POST-MOUNT SPOTLIGHTS	LAMP DESCRIPTION	HOUSING FINISH	PART NUMBER	A	B	
		+	330A	6 ½	12	
			330B	4 3/4	10 1/4	
<del>&lt;</del> -4.4"→			330C	10 %	15 ½	
			330CL	10	15 ½	
		Chrome	330F	15 %	20 ½	
6.1"	clear halogen spotlight	or	330FP	17 %	22 ½	
6.8"	lamp no. U-7682	Black	330G	14	19 ½	
	• 100 watts	Add	330GM	9	14 ½	
<b>↓</b>		-0002	330H	5 %	11 %	
	• 245,000 candlepower	to No.	330K	7 %	12 ½	
	• 100 hours lamp life	for Black	330MS	18 %	23 ¾	
<b>←</b> A →		Housing (ie: 330A-0002)	330N	4 1/4	9 1/8	
		(10. 000/1 0002)	330OS	21 1/8	26	
<b>←</b> B <b>→</b>			330P	12 %	17 ½	
0" DOLIND: 000 055150			330PL	12	17 ½	
6" ROUND: 330 SERIES			330V	7 ½	13	
4.4" > 6.1"			325A	6 ½	12	
		1	325B	4 3/4	10 1/4	
			325C	10 5/8	15 ½	
		Chrome or	325CL	10	15 ½	
	6.1" • clear halogen spotlight		325F	15 %	20 ½	
			325FP	17 <sup>5</sup> / <sub>8</sub>	20 /2	
6.8"	lamp no. U-H7635	Black	325FP	17 98	19 ½	
	·	A -1 -1				
	• 50 watts	Add -0002	325GM	9	14 ½	
	• 160,000 candlepower	to No.	325H	5 %	11 %	
<b>←</b> A →	_	for Black	325K	7 %	12 ½	
	• 100 hours lamp life	Housing	325MS	18 %	23 ¾	
		(ie: 325A-0002)	325N	4 1/4	9 1/8	
<b>▼</b> B <b>→</b>			325OS	21 1/8	26	
<u>'</u>		1	325P	12 %	471/	
6" DOLIND, 225 CEDICO			323P	12 78	17 ½	
6" ROUND: 325 SERIES			325PL	12 98	17 1/2	

To order post-mount spotlights, check the application listing for the proper spotlight and bracket part numbers. A wide selection of custom-engineered mounting brackets, for both right hand and left hand applications, make installation simple for many vehicles by using UNITY® drill bit no. 6540, a 1/2" diameter, 22" long shank drill bit specially designed for post-mount spotlight installation. A replacement tip, no. 6541, is available for the no. 6540 drill bit.

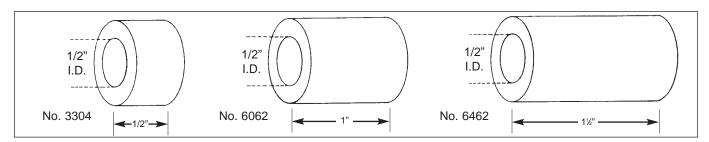


# **POST-MOUNT SPOTLIGHTS (SAE J591)**

THE BEAM⊚ POST-MOUNT SPOTLIGHTS	LAMP DESCRIPTION	HOUSING FINISH	PART NUMBER	SHAFT LENGTH (IN.)	
THE BEAM® FOST-MOUNT SPOTEIGHTS				Α	В
			250A-H	6 ½	12
			250B-H	4 3/4	10 1/4
HEAD DEPTH = 4.6"			250C-H	10 %	15 ½
5.0"		Chrome	250CL-H	10	15 ½
			250F-H	15 %	20 ½
	<ul> <li>clear halogen spotlight</li> </ul>		250FP-H	17 %	22 1/2
	lamp no. U-H7604		250G-H	14	19 ½
5.8"	• 50 watts		250GM-H	9	14 1/2
	- 100 000 condianous		250H-H	5 %	11 %
	• 100,000 candlepower		250K-H	7 %	12 ½
4.1"	<ul> <li>100 hours lamp life</li> </ul>		250MS-H	18 <sup>7</sup> / <sub>8</sub>	23 ¾
5" ROUND: 250 SERIES			250N-H	4 1/4	9 1/8
			250OS-H	21 ½	26
			250P-H	12 %	17 ½
			250PL-H	12	17 ½
			250V-H	7 1/2	13
			264A	6 ½	12
	<ul> <li>clear halogen spotlight lamp no. U-H9405</li> <li>50 watts</li> </ul>	Chrome	264B	4 3/4	10 1/4
<b>←</b> 3.3" <b>→</b>			264C	10 %	15 ½
			264CL	10	15 ½
<b>1</b>			264F	15 %	20 ½
6.6"			264FP	17 <sup>5</sup> ⁄8	22 ½
4.3"			264G	14	19 ½
			264GM	9	14 ½
(609)			264H	5 %	11 %
	• 100,000 candlepower		264K	7 %	12 ½
	<ul> <li>100 hours lamp life</li> </ul>		264MS	18 %	23 ¾
4.1"			264N	4 1/4	9 1/8
4.1 <b>¥</b>			264OS	21 1/8	26
			264P	12 %	17 ½
4" X 6" RECTANGULAR: 264 SERIES			264PL	12	17 ½
			264V	7 1/2	13

#### **SPACERS**

Some applications require the use of a spacer between the bracket and head housing to provide clearance for proper spotlight head rotation. A footnote accompanying the application will tell you when a spacer is needed and tell you which part number to order. These are not included in the installation kit and need to be ordered separately.



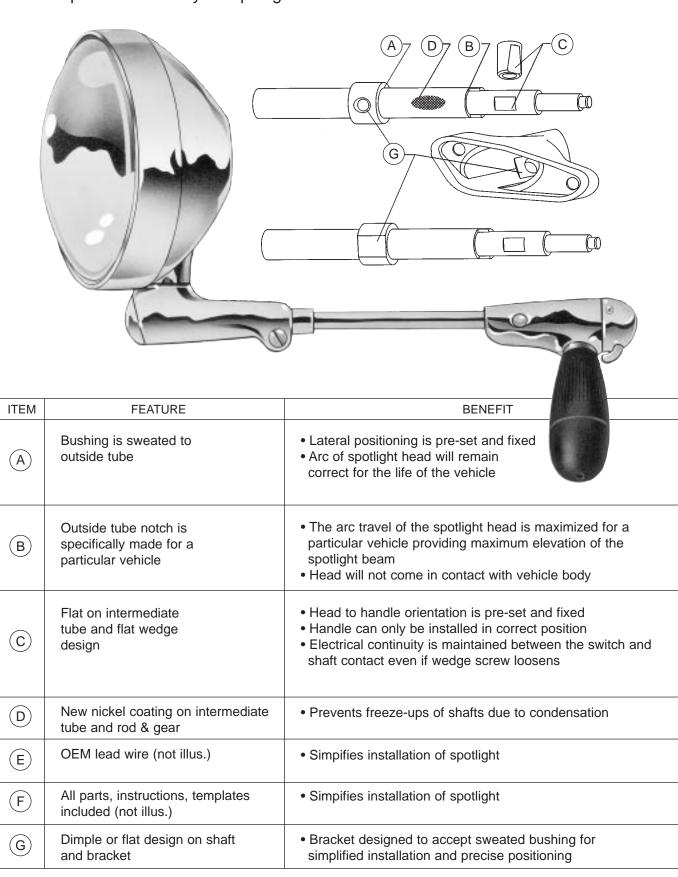
#### **INSTALLATION TOOLS**

INSTALLATION TOOLS	TOOL DESCRIPTION	PART NUMBER
	• 22" long shank • 1/2" diam., 118° split point drill bit with replaceable tip	6540
	• replacement tip for no. 6540 • 1/2" diam. 118° split drill bit	6541

## THE BEAM® POST-MOUNT SPOTLIGHTS (SAE J591)



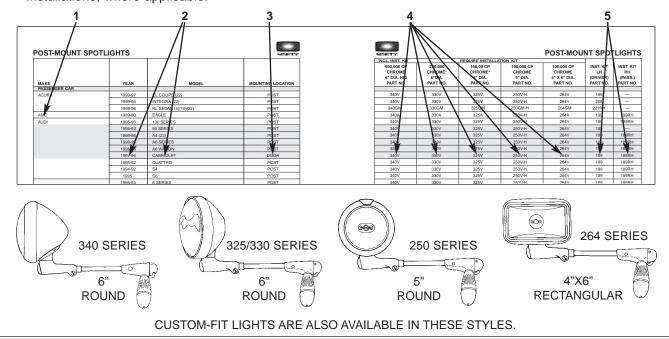
**CUSTOM FIT APPLICATIONS** (covered in Application Listings on p.24-on) Now you can get spotlights that have <u>vehicle specific</u> features that improve the overall performance of your spotlight and make them easier to install.



#### **HOW TO USE APPLICATION LISTINGS**

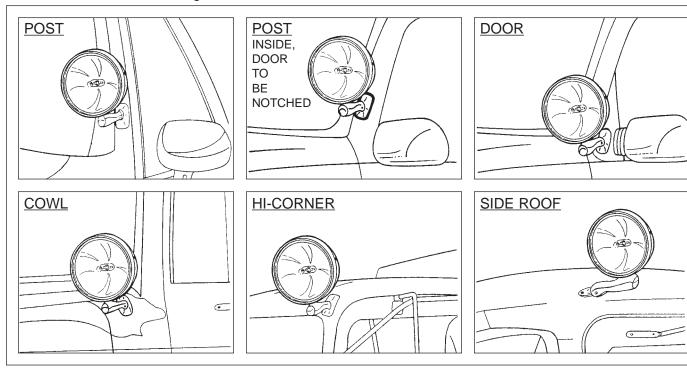
#### USING THE APPLICATION LISTING FOR POST-MOUNT SPOTLIGHTS:

- 1. Find the vehicle listing in the INDEX on the facing page, and turn to the page number indicated for that make.
- 2. Locate the specific make, year and model required.
- 3. The mounting location indicates the engineered mounting location for each application (see below).
- 4. The first 5 columns of each right hand page provide the correct spotlight part numbers for each application. First choose the style of spotlight desired (see illustrations below).
- 5. The last 2 columns on each right hand page provide the installation kit numbers for left hand and right hand installations, where applicable.



#### TYPICAL LOCATIONS

NOTE: These illustrations depict typical locations for mounting 'post-mount' spotlights. They are intended to serve as a quick reference, general guide ONLY! The Application Listing gives the mounting location for each specific application, and the customer/installer MUST use the template, which is included with the proper installation kit for the vehicle, for the EXACT mounting location and instructions.



gear cutting, chrome plating, buffing/polishing,





